



A NEW SCORECARD FOR OSTEOPOROSIS IN EU 27+2

REVEALS BURDEN OF DISEASE, GAPS, AND INEQUALITIES IN OSTEOPOROSIS & FRACTURE PREVENTION AND CARE

BURDEN OF DISEASE

15,800

NEW FRAGILITY FRACTURES IN 2019





FRACTURES
PER DAY

1.8
FRACTURES
PER HOUR

CHANGE IN COST PER INDIVIDUAL



+34.0%

E49
MILLION



€18.8 MILLION

LONG-TERM DISABILITY COSTS



€28.0 MILLION

DIRECT COST OF INCIDENT FRACTURES

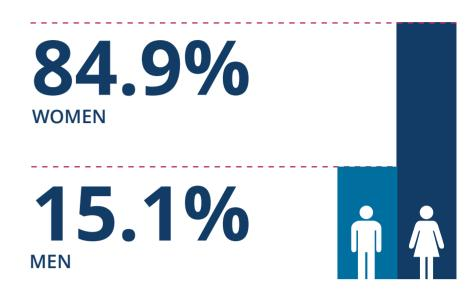
€1.8 MILLION

PHARMACOLOGICAL INTERVENTION

HUGE COST BURDEN FOR OSTEOPOROSIS-RELATED HEALTHCARE

124,800

INDIVIDUALS WITH OSTEOPOROSIS IN 2019



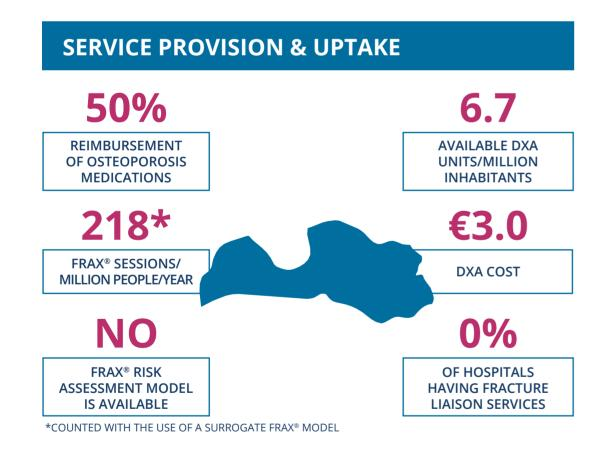
5.8% OF THE TOTAL POPULATION

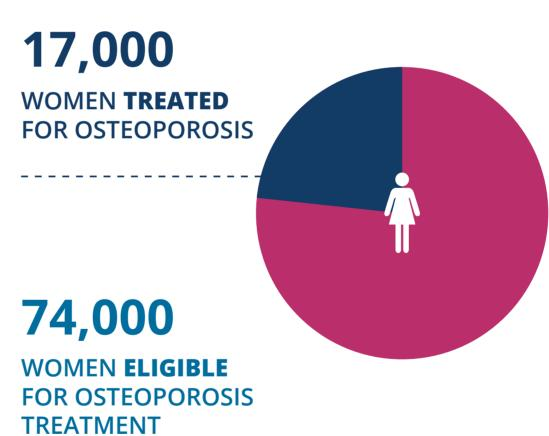
PROJECTED INCREASE IN THE NUMBER OF FRAGILITY FRACTURES



+8.2%







57,000

WOMEN REMAIN

UNTREATED

FOR OSTEOPOROSIS

78%
TREATMENT GAP

POLICY FRAMEWORK



YES

ESTABLISHED NATIONAL FRACTURE REGISTRIES





OSTEOPOROSIS RECOGNISED AS A SPECIALTY



YES

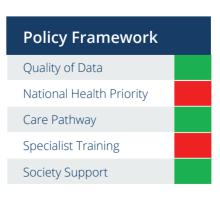
OSTEOPOROSIS
PRIMARILY
MANAGED IN
PRIMARY CARE



OTHER SPECIALTIES
INVOLVED IN
OSTEOPOROSIS CARE

NO DATA

SCORECARD



Service Uptake

FRAX® Uptake

Treatment Gap

Δ Treatment Gap

Waiting Time for Hip
Fracture Surgery

Burden of Disease	
Hip Fracture Risk	*
Fracture Risk	
Lifetime Risk	*
FRAX® Risk	
Fracture Projections	
Service Provision	

*no data available

SCOPE 21

